

МЗ

Plate Heat Exchanger

Applications

General heating and cooling duties. Heating by means of steam.

Standard design

The plate heat exchanger consists of a pack of corrugated metal plates with portholes for the passage of the two fluids between which heat transfer will take place.

The plate pack is assembled between a fix frame plate and a movable pressure plate and compressed by tightening bolts. The plates are fitted with a gasket which seals the interplate channel and directs the fluids into alternate channels. The number of plates is determined by the flow rate, physical properties of the fluids, pressure drop and temperature program. The plate corrugations promote fluid turbulence and support the plates against differential pressure.

The plate and the pressure plate are suspended from an upper carrying bar and located by a lower guiding bar.

Connections are located in the frame plate or, if either or both fluids make more than a single pass within the unit, in the frame and pressure plates.

Typical capacities

Liquid flow rate

Up to 4 kg/s (60 gpm), depending on media, permitted pressure drop and temperature program.

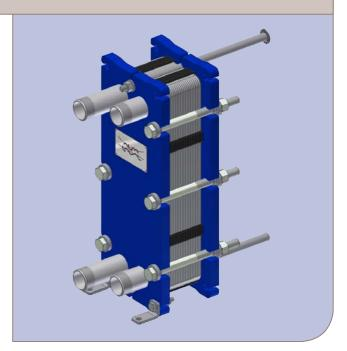
Plate types

M3 and M3-X, where M3 provides parallel and M3-X diagonal flow (see figures on the next page). M3D, double wall plates.

Frame types

FG

Water heating by steam 50 to 250 kw



M3-FG

Working principle

Channels are formed between the plates and the corner ports are arranged so that the two media flow through alternate channels. The heat is transferred through the plate between the channels, and complete counter-current flow is created for highest possible efficiency. The corrugation of the plates provides the passage between the plates, supports each plate against the adjacent one and enhances the turbulence, resulting in efficient heat transfer.

STANDARD MATERIALS

Frame plate

Mild steel, Epoxy painted

Nozzles

Carbon steel Pipe: Stainless steel, Titanium

Plates

Stainless steel Alloy 316, Titanium

Gaskets (Clip-on)

Nitrile, EPDM, Viton® Other grades and material available on request.

TECHNICAL DATA

Pressure vessel codes PED, ASME, pvcALS™Mechanical design pressure (g) / temperatureFGPED, pvcALS™1.6 MPa / 180°CFGASME150 psig / 350°F

Maximum heat transfer surface

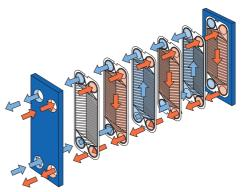
3.9 m² (40 sq. ft)

Connections

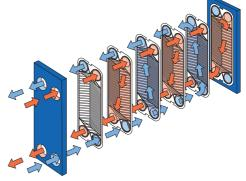
FG	PED	Size 11/4"	Pipe, thread ISO-R 11/4"
FG	pvcALS™	Size 11/4"	Pipe, thread ISO-R 11/4"
FG	pvcALS™	Size 11/4"	Internal thread ISO-G 11/4", carbon steel
FG	ASME	Size 11/4"	Pipe, thread NPT 11/4"

Particulars required for quotation

- Flow rates or heat load
- Temperature program
- Physical properties of liquids in question (if not water)
- Desired working pressure
- Maximum permitted pressure drop
- Available steam pressure

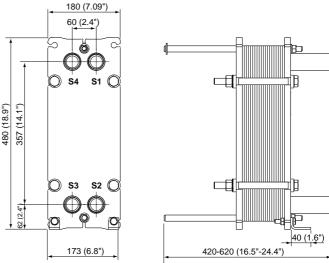


Flow principle of an M3 plate heat exchanger



Flow principle of an M3X plate heat exchanger

Dimensions



Measurements mm (inch) The number of bolts may vary depending on pressure rating.

PCT00114EN 1203

Alfa Laval reserves the right to change specifications without prior notification.

How to contact Alfa Laval

Up-to-date AlfaLaval contact details for all countries are always available on our website on www.alfalaval.com